Gas Discharge Tube

2R1000~2R7500(T,S)-8 Series

GDTs (Gas Discharge Tubes) are placed in front of, and in parallel with, sensitive telecom equipment such as power lines, communication lines, signal lines and data transmission lines to help protect them from damage caused by transient surge voltages that may result from lightning strikes and equipment switching operations. These devices do not influence the signal in normal operation. However, in the event of an overvoltage surge, such as a lightning strike, the GDT switches to a low impedance state and diverts the energy away from the sensitive equipment.

GDTs offer a high level of surge protection, a broad voltage range, low capacitance, and many form factors including new surface mount devices, which makes them suitable for applications such as MDF (Main Distribution Frame) modules, high data-rate telecom applications (e.g. ADSL, VDSL), and surge protection on power lines. Their low capacitance also results in less signal distortion. When used in a coordinated circuit protection solution with PTC devices, TSS thyristor surge protection devices, and MOV (Metal Oxide Varistor) devices, they can help equipment manufacturers meet

Dimension	unit:(mm)
(T)Series	(S)Series

Features

- Compact, small form factor suitable for efficient assembly
- Helps provide overvoltage fault protection against high energy surges
- · Suitable for high-frequency applications

- 8.0*6.0mm devices
- Broad voltage range from 1000V-7500V
- Various form factors: surface mount, axial leads, no leads
- · Low capacitance and insertion loss
- RoHS compliant
- Devices tested per ITU K.12 recommendations
- · Non-radioactive materials

Applications

- · Communication equipment
- CATV equipment
- Test equipment
- Data lines
- Power supplies
- Telecom SLIC protection
- Telecommunications
- MDF modules, xDSL equipment, RF system protection, antenna, base station

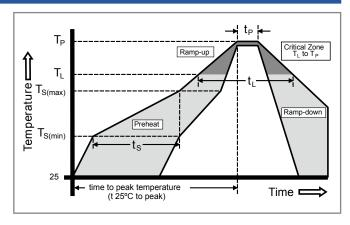
- Broadband equipment
- ADSL equipment including ADSL2+
- XDSL equipment
- Satellite and CATV equipment
- General telecom equipment
- · Industrial and consumer electronics, such as
- Surge protectors
- Alarm system

Electriacl Characteristics

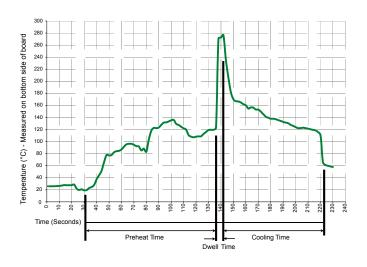
	Impulse Spark-over Voltage	Maximum Impulse Discharge Voltage	Maximum Surge Discharge Current	AC Discharge Current	Impulse Life 10/1000µs,100A	Maximum Insulation Resistance		Maximum Electrode Capacitance	
Type Number	100v/s	1kv/µs	8/20µs,10times	50hz,1sec		TestVoltage		1MHZ	
	(V) (V) (KA)	(KA)	(A)	(Times)	DC(V)	(GΩ)	(pF)		
2R1000(T,S)-8	1000±20%	1500							
2R1100(T,S)-8	1100±20%	1700		5KA 5A					
2R1200(T,S)-8	1200±20%	1800	5KA						
2R1600(T,S)-8	1600±20%	2000							
2R2000(T,S)-8	2000±20%	2300							
2R2500(T,S)-8	2500±20%	2750							
2R2700(T,S)-8	2700±20%	3500							
2R3000(T,S)-8	3000±20%	4000			300 times	DC 1000V >1		1.5 pF	
2R3300(T,S)-8	3300±20%	4200							
2R3600(T,S)-8	3600±20%	4700							
2R4000(T,S)-8	4000±20%	6000	ЗКА	3A					
2R4500(T,S)-8	4500±20%	6500							
2R5000(T,S)-8	5000±20%	8000							
2R6200(T,S)-8	6200±20%	9500							
2R6500(T,S)-8	6500±20%	10000							
2R7500(T,S)-8	7500±20%	11000							

Soldering Parameters - Reflow Soldering (Surface Mount Devices)

Reflow Condition		Pb – Free assembly		
Pre Heat	-Temperature Min (T s(min))	150°C		
	-Temperature Max (T s(max))	200°C		
	-Time (Min to Max) (t s)	60 – 180 secs		
Average ra	mp up rate (Liquidus Temp k	3°C/second max		
T _{S(max)} to T _L	- Ramp-up Rate	5°C/second max		
Reflow	-Temperature (T _L) (Liquidus)	217°C		
	-Temperature (t _L)	60 – 150 seconds		
Peak Temperature (T _P)		260 ^{+0/-5} °C		
Time within 5°C of actual peak Temperature (t p)		10 – 30 seconds		
Ramp-down Rate		6°C/second max		
Time 25°C to peak Temperature (T _P)		8 minutes Max.		
Do not exceed		260°C		



Soldering Parameters - Wave Soldering (Thru-Hole Devices)



Recommended Process Parameters:

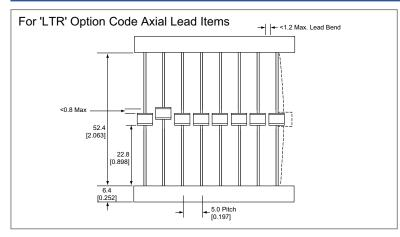
Wave Parameter	Lead-Free Recommendation
Preheat: (Depends on Flux Activation Temperature)	(Typical Industry Recommendation)
Temperature Minimum:	100° C
Temperature Maximum:	150° C
Preheat Time:	60-180 seconds
Solder Pot Temperature:	280° C Maximum
Solder Dwell Time:	2-5 seconds

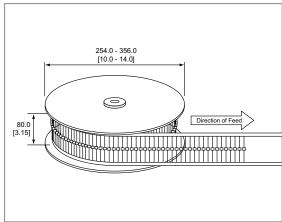
Soldering Parameters - Hand Soldering

Solder Iron Temperature: 350° C +/- 5°C

Heating Time: 5 seconds max.

Packaging Dimensions





Part Number Code

