# 3.5 mm×2.9 mm SMD Light Touch Switches

Type: **EVPAA** 

### ■ Features

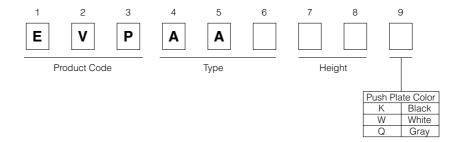
• External dimensions: 3.5 mm×2.9 mm, Height 1.7 mm

High operating force available (Operating force : 5.0 N max.)
Optional ground terminal

### ■ Recommended Applications

- Operation switches for portable electronic equipment (Mobile phones, Digital still cameras, etc.)
- Operating switches for keyless entry systems

### ■ Explanation of Part Numbers



### ■ Specifications

Туре		Snap action/Push-on type SPST				
Electrical	Rating	10 μA 2 Vdc to 20 mA 15 Vdc (Resistive load)				
	Contact Resistance	100 m $\Omega$ max.				
	Insulation Resistance	100 M $\Omega$ min. (at 100 Vdc)				
	Dielectric Withstanding Voltage	250 Vac for 1 minute				
	Bouncing	10 ms max. (ON, OFF)				
Mechanical	Operating Force	1.0 N, 1.6 N, 2.4 N, 3.5 N, 5.0 N				
	Travel	0.15 mm±0.1 mm				
Endurance	Operating Life	1000000 cycles min. (1.0 N) 500000 cycles min. (3.5 N) 200000 cycles min. (1.6 N, 2.4 N, 3.5 N) 100000 cycles min. (5.0 N)				
Operating Temperature		−40 °C to +85 °C				
Storage Temperature		-40 °C to +85 °C (Bulk) -20 °C to +60 °C (Taping)				
Minimum Quantity/Packing Unit		5000 pcs. Embossed Taping (Reel Pack)				
Quantity/Carton		25000 pcs.				

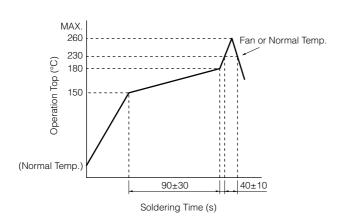
Note: Non washable

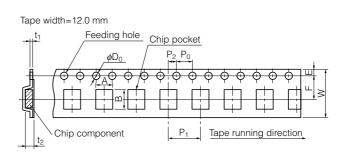
### ■ Dimensions in mm (not to scale)

#### **EVPAA** (Embossed Taping) Thickness: 1.7 mm With J-bent terminals (Tolerance ±0.2) () dimensions are reference dimensions. **J**) (1)' 2 I Operating par 3.5 Circuit diagram 4.3-0 4.5±0.1 2.2±0.1 PWB land pattern for reference Part Numbers **Ground Terminal** Operating Force Push Plate Color Operating Life EVPAA002K Without 1000000 cycles 1.0 N Black EVPAA102K With 1.0 N Black 1000000 cycles EVPAA202K Without 1.6 N Black 200000 cycles EVPAA302K With 1.6 N Black 200000 cycles EVPAA402W Without 2.4 N White 200000 cycles EVPAA502W With 2.4 N White 200000 cycles EVPAA602W Without 3.5 N White 200000 cycles EVPAA702W With 3.5 N White 200000 cycles EVPAAM02W Without 3.5 N White 500000 cycles EVPAAQ02W With 3.5 N White 500000 cycles EVPAA802Q Without 5.0 N Gray 100000 cycles EVPAA902Q With 5.0 N 100000 cycles Gray 100000 cycles EVPAAN02Q Without 5.0 N Gray (High load: 10N) 100000 cycles EVPAAR02Q With 5.0 N Gray (High load: 10N)

## ■ Recommended Reflow Soldering Conditions

# Embossed Carrier Taping

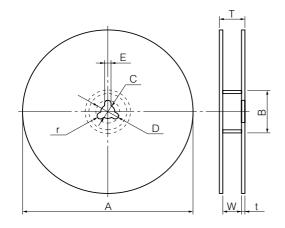




Unit: mm

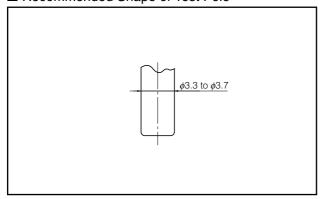
Part No.	Height	Α	В	W	F	E	P <sub>1</sub>	P <sub>2</sub>	P <sub>0</sub>	Do Dia	t <sub>1</sub>	t <sub>2</sub>
EVPAA	1.7	4.5±0.2	3.8±0.2	12.0±0.3	5.5±0.1	1.75±0.10	8.0±0.1	2.0±0.1	4.0±0.1	1.5+0.1	0.3±0.1	1.85±0.20

### • Standard Reel Dimensions in mm (not to scale)



Item	А	В	С	D	E	
Rate (mm)	φ380.0±2.0	φ80.0±1.0	φ13.0±0.5	φ21.0±1.0	2.0±0.5	
					'	
Item	W	Т	t	r		
Rate (mm)	13.5±1.0	17.5±1.0	_	_		

### ■ Recommended Shape of Test Pole



## ■ Recommended Operating Conditions

