

WMM7022AT0

Top port analog silicon Microphone

Descriptions

The WMM7022AT0 is a miniature, high performance, low power, top port silicon microphone. The WMM7022AT0 consists of an acoustic sensor, a low noise input buffer, and an output amplifier. These devices are suitable for protable electronic devices where excellent wideband audio performance and RF immunity are required applications.

The WMM7022AT0 is manufactured in a compact 3.76mm*2.24mm*1.10mm, 4-pin LGA package.


Features

- Matched Sensitivity
- Low current
- Small package
- MaxRF protection
- Ultra-Stable Performance
- Standard SMD Reflow
- Omnidirectional

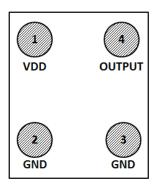
Applications

- Cellphones
- Smart phones
- Laptop computers
- Sensors
- Digital still cameras
- Portable music recorders

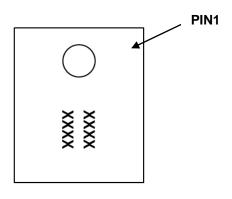
Http//:www.willsemi.com

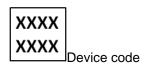


Product appearance



Pin configuration (Bottom view)





Marking(Top view)

Order information

Device	Package	Shipping	
WMM7022AT0-4/TR	LGA	5000/Reel&Tape	
VVIVIIVI7 UZZAT U-4/ T K	3.76*2.24*1.10	5000/Reel&Tape	



Absolute maximum ratings

Parameter	Absolute Maximum Rating	Units
VDD to Ground	-0.5, +5.0	V
OUT to Ground	-0.3, VDD + 0.3	V
Input Current to Any Pin	±5	mA
Temperature Range	-40 to +100	°C

Stresses exceeding these "Absolute Maximum Ratings" may cause permanent damage to the device. These are stress ratings only. Functional operation at these or any other conditions beyond those indicated under "Acoustic & Electrical Specifications" is not implied. Exposure beyond those indicated under "Acoustic & Electrical Specifications" for extended periods may affect device reliability.

ACOUSTIC & ELECTRICAL SPECIFICATIONS

TEST CONDITIONS: 23 ±2°C, 55±20% R.H., VDD(min) < VDD < VDD(max), no load, unless otherwise indicated

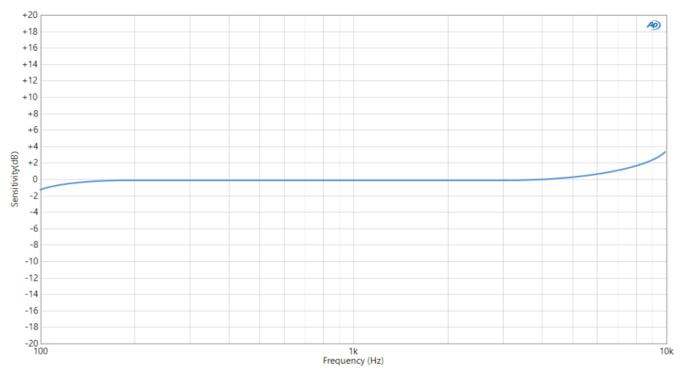
Parameter	Symbol	Conditions	Min	Тур	Max	Units
Supply Voltage	VDD		1.5	-	3.6	V
Supply Current	IDD		-	80	100	uA
Sensitivity	S	94dB SPL @1KHz	-45	-42	-39	dBV/Pa
Signal to Noise Ratio	SNR	94dB SPL @1KHz, A-weighted	-	58	-	dB(A)
Total Harmonic Distortion	THD	94dB SPL @1KHz, S=Typ, VDD=2.2V	-	0.2	0.5	%
Association of the state of Points	A O D	3%THD @1KHz, S=Typ, VDD=2.2V	124	128	-	dB SPL
Acoustic Overload Point	Acoustic Overload Point AOP	10%THD @1KHz, S=Typ, VDD=2.2V	126	130	-	UB SPL
DC Output		VDD=2.2V	-	0.76	-	V
Output impedance	ZOUT	@1KH		-	200	Ω
Directivity				Omnid	irection	nal

Typical specifications are measured at VDD = 2.2V.



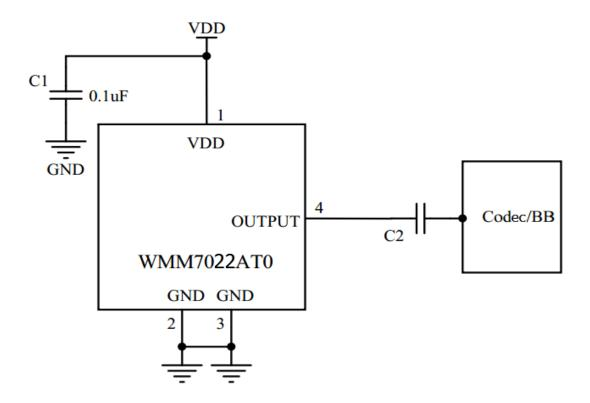
Frequency response curve







Application informations

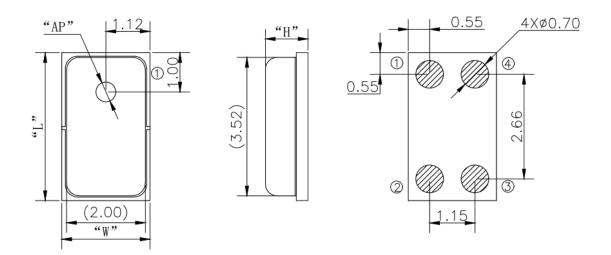


Note:

- All GND pins must be connected to ground.
- Capacitors near the microphone should not contain Class 2 dielectrics.



MECHANICAL SPECIFICATIONS



Item	Dimension	Tolerance
Length(L)	3.76	±0.10
Width(W)	2.24	±0.10
Height(H)	1.10	±0.10
Acoustic Port (AP)	Ø0.50	±0.05

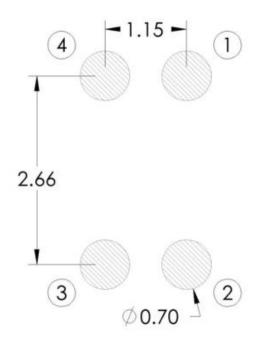
Pin#	Pin Name	Description
1	VDD	Power Supply
2	GND	GND
3	GND	GND
4	OUTPUT	Output Signal

Notes:

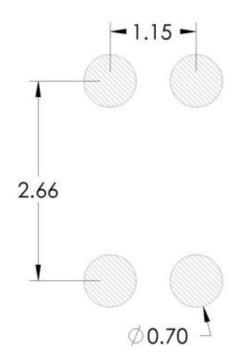
- Dimensions are in millimeters unless otherwise specified.
- Tolerance is ±0.10mm unless otherwise specified.



EXAMPLE AND PATTERN

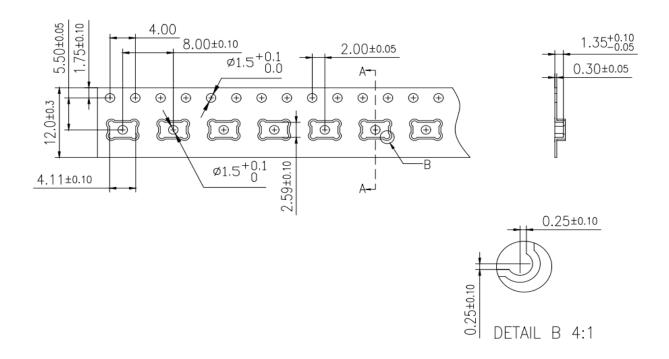


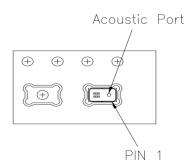
EXAMPLE SOLDER STENCIL PATTERN





PACKAGING & MARKING DETAIL





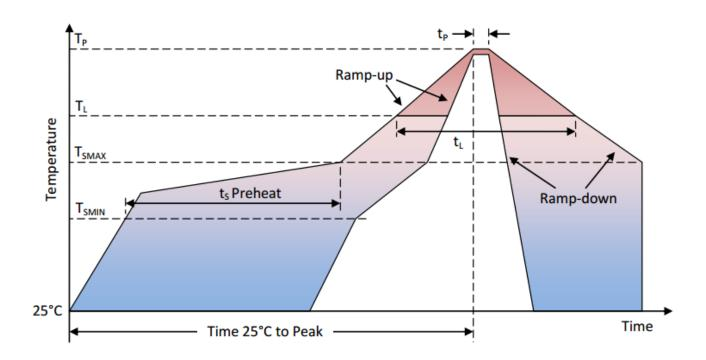
Model Number	Reel Diameter	Quantity Per Reel
WMM7022AT0	13"	5,000

Notes:

- Dimensions are in millimeters unless otherwise specified.
- Vacuum pickup only in the pick area indicated in Mechanical Specifications.
- Tape & reel per EIA-481.
- Labels applied directly to reel and external package.



REFERENCED REFLOW PROFILE



Profile Feature	Pb-Free
Average Ramp-up rate (Tsmax to Tp)	3°C/second max.
Preheat • Temperature Min (Tsmin) • Temperature Max (Tsmax) • Time (Tsmin to Tsmax) (ts)	150°C 200°C 60-180 seconds
Time maintained above: • Temperature (Tι) • Time (tι)	217°C 60-150 seconds
Peak Temperature (T _P)	260°C
Time within 5°C of actual Peak Temperature (t _P)	20-40 seconds
Ramp-down rate (TP to TSMAX)	6°C/second max
Time 25°C to Peak Temperature	8 minutes max

Note:

All temperatures refer to topside of the package, measured on the package body surface.



ADDITIONAL NOTES

- (A) Shelf life: Twelve (12) months when devices are to be stored in factory supplied, unopened ESD moisture sensitive bag under maximum environmental conditions of 30°C, 70% R.H.
- (B) MSL (moisture sensitivity level) Class 2.
- (C) Maximum of 3 reflow cycles is recommended.
- (D) In order to minimize device damage:
 - Do not board wash or clean after the reflow process.
 - Do not brush board with or without solvents after the reflow process.
 - Do not directly expose to ultrasonic processing, welding, or cleaning.
 - Do not insert any object in port hole of device at any time.
 - Do not apply over 30 psi of air pressure into the port hole.
 - Do not pull a vacuum over port hole of the microphone.
 - Do not apply a vacuum when repacking into sealed bags at a rate faster than 0.5 atm/sec.



RELIABILITY SPECIFICATIONS

Test	Description
Thermal Shock	100 cycles air-to-air thermal shock from -40°C to +125°C with 15 minute soaks.
High Temperature Storage	168 hours at +105°C environment
Low Temperature Storage	168 hours at -40°C environment
Temperature / Humidity	168 hours at +85°C /85% R.H.
Vibration	4 cycles of 20 to 2,000 Hz sinusoidal sweep with 20g peak acceleration
Vibracion	lasting 12 minutes in X, Y, and Z directions.
ESD-HBM	3 discharges of ±2 kV direct contact to I/O pins.
ESD-LID/GND	3 discharges of ±8 kV direct contact to lid while unit is grounded.
ESD-MM	3 discharges of ±2 kV direct contact to I/O pins.
Reflow	5 reflow cycles with peak temperature of +260°C
Mechanical Shock	3 pulses of 3,000g in the X, Y, and Z direction

Note:

After reliability tests are performed, the sensitivity of the microphones shall not deviate more than 3 dB from its initial value.



SPECIFICATION REVISIONS

Revision	Specification Changes	Date
V1.0	Initial Release	12/12/16