

DATASHEET

4.8mm Semi-Lens Silicon PIN Photodiode PD438B

Features

- · Fast response times
- · High photo sensitivity
- Small junction capacitance
- Pb free
- The product itself will remain within RoHS compliant version.
- Compliance with EU REACH

Description

 PD438B is a high speed and sensitive PIN photodiode in a cylindrical side view plastic package. The epoxy package itself is an IR filter, spectrally matched to IR emitter.

Applications

- High speed photo detector
- Camera
- Optoelectronic switch
- VCRs, Video camera



Device Selection Guide

Chip Materials	Lens Color
Silicon	Black

Absolute Maximum Ratings (Ta=25℃)

Parameter	Symbol	Rating	Unit
Reverse Voltage	V_R	32	mA
Power Dissipation	Pd	150	mW
Operating Temperature	T _{opr}	-40 ~ +85	$^{\circ}$ C
Storage Temperature	T _{stg}	-40 ~ +100	$^{\circ}$ C
Soldering Temperature(*1)	T _{sol}	260	$^{\circ}$ C

Notes: *1: Soldering time ≤ 5 seconds.

:



Electro-Optical Characteristics (Ta=25℃)

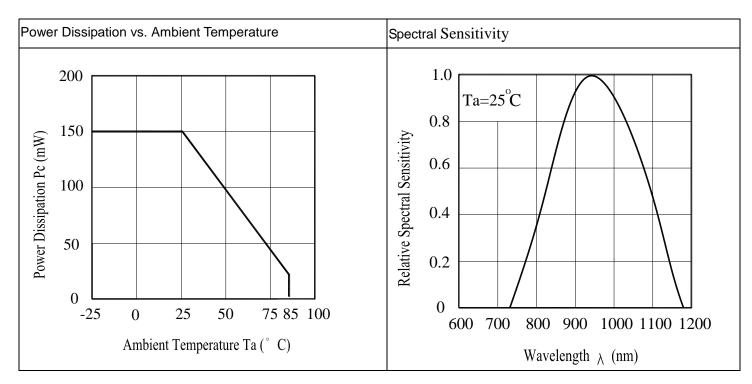
Parameter	Symbol	Min.	Тур.	Max.	Unit	Condition
Rang of Spectral Bandwidth	λ0.5	400		1100	nm	
Wavelength of Peak Sensitivity	λр		940		nm	
Open-Circuit Voltage	VOC		0.35		V	Ee=5m W/cm2 λp=940nm
Short- Circuit Current	ISC		18		uA	Ee=1m W/cm2 λp=940nm
Reverse Light Current	ΙL	10.2	18		uA	Ee=1m W/cm2 λp=940nm VR=5V
Dark Current	ld		5	30	nA	Ee=0m W/cm2 VR=10V
Reverse Breakdown	BVR	32	170		V	Ee=0m W/cm2 IR=100μA
Total Capacitance	Ct		25		pF	Ee=0m W/cm2 VR=3V f=1MHZ
Rise/Fall Time	tr/tf		50/50		nS	VR=10V RL=1KΩ

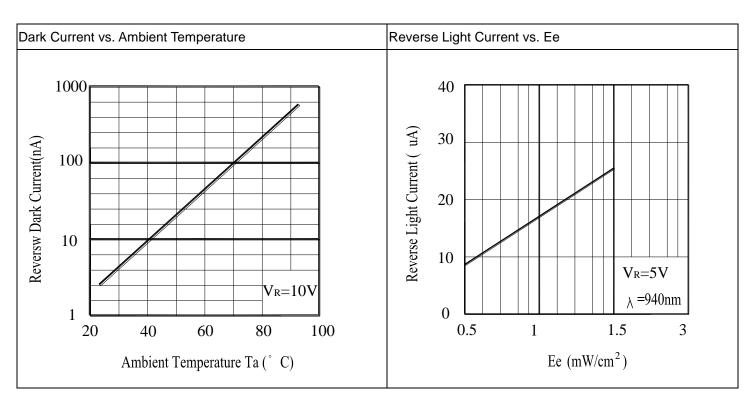
Note:

Tolerance of Luminous Intensity: ±10%
Tolerance of Dominant Wavelength: ±1nm
Tolerance of Forward Voltage: ±0.1V

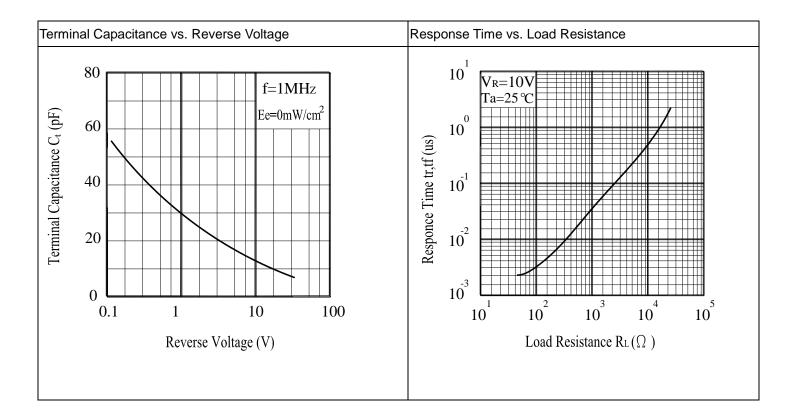


Typical Electro-Optical Characteristics Curves



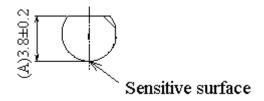


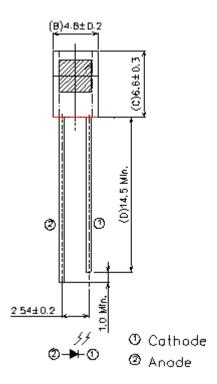






Package Dimension





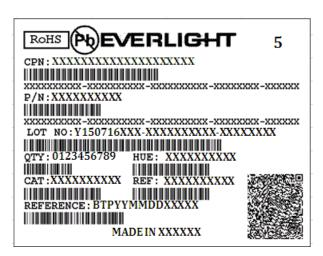
Note: Tolerances unless dimensions ±0.25mm



Packing Specification

- Packing Quantity
- 1. 500 PCS/1 Bag, 6Bags/1 Inner Carton
- 2. 10Inner Cartons/1 Outside Carton

Label Form Specification



- · CPN: Customer's Product Number
- P/N: Product Number
- · QTY: Packing Quantity
- · CAT: Luminous Intensity Rank
- · HUE: Dom. Wavelength Rank
- REF: Forward Voltage Rank
- LOT No: Lot Number
- Reference: Identify Label Number

Notes:

- Above specification may be changed without notice. EVERLIGHT will reserve authority on material change for above specification.
- 2. When using this product, please observe the absolute maximum ratings and the instructions for using outlined in these specification sheets. EVERLIGHT assumes no responsibility for any damage resulting from use of the product which does not comply with the absolute maximum ratings and the instructions included in these specification sheets.
- These specification sheets include materials protected under copyright of EVERLIGHT corporation.
 Please don't reproduce or cause anyone to reproduce them without EVERLIGHT's consent.



DISCLAIMER

- 1. EVERLIGHT reserves the right(s) on the adjustment of product material mix for the specification.
- 2. The product meets EVERLIGHT published specification for a period of twelve (12) months from date of shipment.
- 3. The graphs shown in this datasheet are representing typical data only and do not show guaranteed values.
- 4. When using this product, please observe the absolute maximum ratings and the instructions for using outlined in these specification sheets. EVERLIGHT assumes no responsibility for any damage resulting from the use of the product which does not comply with the absolute maximum ratings and the instructions included in these specification sheets.
- 5. These specification sheets include materials protected under copyright of EVERLIGHT. Reproduction in any form is prohibited without obtaining EVERLIGHT's prior consent.
- 6. This product is not intended to be used for military, aircraft, automotive, medical, life sustaining or life saving applications or any other application which can result in human injury or death. Please contact authorized Everlight sales agent for special application request.