

CRYSTAL SPECIFICATION

Customer : _____

Customer P/N : _____

TKD P/N : <u>CD05M012000RF1</u>

Product Description : 49S-12-20-30

Issue Date : <u>2018.08.08</u>

CUSTOMER'S APPROVAL

(PLEASE RETURN A COPY WITH APPOVAL

Hubei TKD Electronic Technology Co.,LTD

湖北泰晶电子科技股份有限公司

APPROVED

DESIGNER

代伟



苏婷婷

SALE: TEL: 0722-3309660 FAX: 0722-3309768 QCD: TEL: 0722-3308231 FAX: 0722-3309768 FAE: TEL: 0755-27328651 FAX: 0755-27328001



ΞV.	Description of Revision History	Date	Designer	Checked By
	New revision	2018-08-08	Sutingting	<u>DaiWei</u>



CRYSTAL SPECIFICATION

Description: Quartz Crystal
 Nominal Frequency: 12.000000MHz
 Oscillation Mode: Fundamental

4. Cutting Mode: AT cut

5. Measurement Instrument: S&A 250B(Measured FL)

6. Electrical Characteristics:[1]Operation Conditions:

Item	Symbol	MIN.	TYP.	MAX.	Unit	Condition
Operating Temperature Range	Topt	-20		70	\mathbb{C}	
Storage Temperature Range	Tstg	-40		85	$^{\circ}$	
Load Capacitance	CL		20		pF	
Drive Level	DL	0.1		100	uW	

[2]Frequency Stability:

Item	Symbol	MIN.	TYP.	MAX.	Unit	Condition
Tolerance	dF/Fo	-30		30	ppm	Refer to Center Frequency@25±3℃
Stability Over Temperature	dF/F25	-30		30	ppm	Refer to Operating Temperature
Aging	dF/F25	-3		3	ppm	Per Year

dF/Fo:Frequency Deviation Refer to Center Frequency

dF/F25:Frequency Deviation Refer to 25℃ Frequency

[3]Electrical Performance:

Item	Symbol	MIN.	TYP.	MAX.	Unit	Condition
Equivalent Series Resistance	ESR			40	Ω	@Series
Shunt Capacitance	C0			7	pF	
Insulation Resistance	IR	500			МΩ	@DC 100 Volt

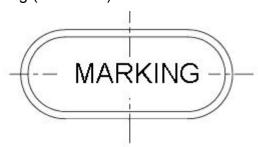
7. Marking:Laser

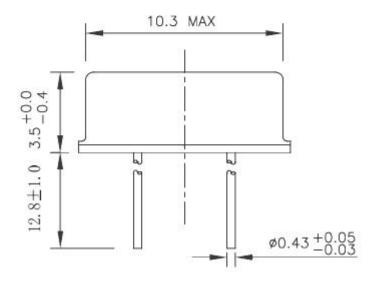
TKD :Company Logo 12.000:Nominal Frequency

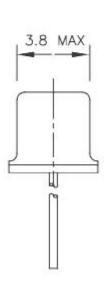
TKD12.000

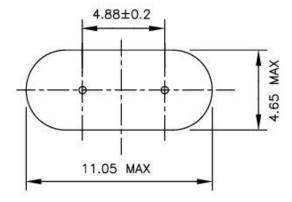


8. Outline drawing (unit: mm)











9. Reliability	Specification					
Toot Itom	Test Item Condition of test					
lest item	Condition of test	Requirements				
Tensile Strength	The unit's lead wire should withstand a tensile force applied to the	There should be no				
Termination	termination in the direction of its draw-out axis of up to 1000g	abnormalities detected on				
	maintained as is for 10±2s	the unit				
Solder ability	The lead is immersed in a 235±5°C solder bath within 2±0.5	A new uniform coating of				
	seconds.	solder shall cover min				
		mun 95% of the surface				
		being immersed.				
Vibration	Endurance condition by a frequency sweep shall be made. The	(1).Frequency				
	entire frequency range from 10HZ to 50HZ and return to	Change:±5ppm				
	10HZ,shall be transverseb in 1min. Amplitude(total	(2).Resistance:±15%				
	excursion):1.5mm this motion shall be applied for a period of 2h					
	each of 3 mutually perpendicular axes(a total of 6h)					
Drop	Form 70cm height 3 times on 3cm hard wooden floor	(1).Frequency				
		Change:±5ppm				
		(2).Resistance:±15%				
Shock	Peak acceleration:981m/s ² duration of the pulse :6ms three	1				
	successive shocks shall be applied in both direction of 3 mutually	Change:±5ppm				
	perpendicular axes(a total of 18 shocks)	(2).Resistance:±15%				
Damp heat	The unit shall be stored at a temperature of 40±2°C with relative	, , , ,				
	humidity of 90%to95% for 48h, then it shall be subjected to	Change:±5ppm (2).Resistance:±15%				
	standard atmospheric conditions for 1 \sim 2h after which					
	measurement shall be made.					
Dry heat	The unit shall be stored at a temperature of 100°C±5°C for 24h,	(1).Frequency				
	then it shall be subjected to standard atmospheric conditions for	Change:±5ppm				
	1∼2h after which measurement shall be made.	(2).Resistance:±15%				
Cold	The unit shall be stored at a temperature of 40 °C±5 °C for 48h, then	(1).Frequency				
	it shall be subjected to standard atmospheric conditions for 1~2h	Change:±5ppm				
	after which measurement shall be made.	(2).Resistance:±15%				
Aging	The unit shall be stored at a temperature of 85°C±5°C for 7d then it	Refer to verdict				
	shall be subjected to standard atmospheric conditions for 1~2h	specification				
Tomporeture	after which measurement shall be made.	Defer to wording				
Temperature	The unit shall be subjected to 5 successive change of temperature	Refer to verdict				
cycling	cycles, each as show in table below,then it shall be subjected to standard atmospheric conditions for 1 \sim 2h after which	specification				
	measurement shall be made					
	2 Standard atmospheric Within 30s conditions					
	3 100°C±3°C 30min					
	4 Standard atmospheric Within 30s					
	conditions					
	COHORIONS					



Test Item	Condition of test	Performance Requirements	
Sealing	The crystal filter unit shall be immersed in a industry alcohol for	Insulation	
	5±0.5 minutes then 25±3℃ 1~2 Hr before testing	Resistance>500MΩ	
Resistance to	J	Refer to verdict	i
soldering heat		specification	
	PEAK 10S MAX		
	265 TO 200 TO 200 TO 150 TO 40 TO 90 S 60TO 120 S 25 TO Peak : 360s TIME (Seconds) Total : 420S		
	Reflow soldering cure see the chart.		
	Soldering iron method:		
	Bit temperature: 350 ℃±10 ℃		
	Application time of soldering iron:5s Max		



