


# MICRO BOARD **STACKER**

(1.27 mm) .050" PITCH • FW SERIES



#### **FW Board Mates:**

CLP, FLE

Cable Mates: **FFSD** 

#### **SPECIFICATIONS**

Insulator Material: Black Liquid Crystal Polymer **Terminal Material:** Phosphor Bronze

Plating: Sn or Au over 50 μ" (1.27 μm) Ni Operating Temp Range: °C to +125 °

#### Lead-Free Solderable:

Yes SMT Lead Coplanarity: (0.10 mm) .004" max (02-30) (0.15 mm) .006" max (31-50)\* \*(.004" stencil solution may be available; contact



LEAD STYLE

-03

-05

(3.42) .135



02 thru 50

STACKER HEIGHT

(5.46) to (8.51)

(8.64) to (15.49)

.335

.610

.215

.340



Specify LEAD

**STYLE** 

from

chart

STACKER + POST

(7.11) to (10.16)

(10.29) <sub>to</sub> (17.15)

.400

.675

.280

.405

No. of positions x (1.27) .050 →



Gold flash

on post, Matte Tin

on tail

= 10 µ" (0.25 µm)

Gold

on post, Matte Tin

on tail

-G

= 10 µ" (0.25 µm)

Gold

on post, Gold flash

on tail



## **HEIGHT**

= Stacker Height (in inches)

.250"

# -"XXX"

Example: -250 (6.35 mm)

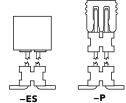
### -"XXX" = Post

**HEIGHT** 

Height (in inches)

(1.65 mm) .065" minimum

Example: -065 = (1.65 mm) .065"







## (5.46 mm) .215" to (15.75 mm) .620" stacker height only (SMT only)

OPTION

-ES

(-075 post height only.

Mate only

with CLP) (5.46 mm) .215"

to (15.49 mm) .610" stacker height only 9 pins/row min.

= End Shroud

with Guide Post (-075 post

height only.

Mate only with CLP.)

End Shroud

= Pick & Place Pad (5 positions min.) (SMT only)

-TR = Tape & Reel (Max overall height = Post+Stacker Height+Pad+ Alignment Pin = (17.78) .700") (SMT only)

#### -FR = Full Reel Tape & Reel (must order max. quantity per reel; contact Samtec for quantity breaks) (SMT only)

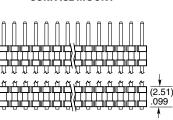
## **PROCESSING**

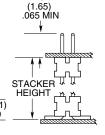
IPG@samtec.com)

#### **MATED HEIGHT** MATED FW LEAD STYLE HEIGHT\* 8.13 mm) FW-XX-03-X-X-233-065 .329" 9.91 mm)

FW-XX-03-X-X-303-065

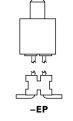
# SURFACE MOUNT

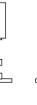




POST

HEIGHT





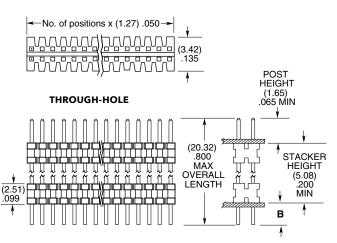


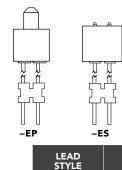
## **ALSO AVAILABLE**

Smaller stack heights (MOQ Required)

For added mechanical stability, Samtec recommends mechanical board spacers be used in applications with gold or selective gold plated connectors. Contact ipg@samtec.com for more information.

This Series is non-standard, non-returnable.





LEAD STYLE	TAIL (B)
-01	(1.14) .045
-02	(1.91) .075
-04	(2.29) .090

<sup>\*</sup>Processing conditions will affect mated height.