


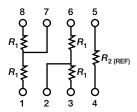
www.vishay.com Vishay Dale Thin Film

Molded, 50 mil Pitch, Dual-In-Line Thin Film Divider, Surface Mount Resistor Network



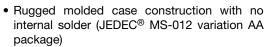
Vishay Dale Thin Film ORNV series voltage dividers provide optimum ratio precision, small size and exceptional stability for most applications. They offer a wide ratio range that is listed in the selection guide and are available for immediate delivery. The tight ratio tolerance offered on the standard ratios will provide exceptional performance throughout life.

SCHEMATIC



FEATURES

- Close ratio tolerance (0.05 %)
- Tight TCR tracking ± 5 ppm/°C
- 0.068" (1.73 mm) maximum seated height





HOHS*
Available
HALOGEN
FREE

 Material categorization: for definitions of compliance please see www.vishav.com/doc?99912

Note

This datasheet provides information about parts that are RoHS-compliant and / or parts that are non RoHS-compliant. For example, parts with lead (Pb) terminations are not RoHS-compliant. Please see the information / tables in this datasheet for details

TYPICAL PERFORMANCE

	ABSOLUTE	TRACKING	
TCR	25	5	
	ABSOLUTE	RATIO	
TOL.	0.1	0.05	

STANDARD RESISTANCE OFFERING			
R_1 (Ω) (4 Voltage Divider Resistors)	R_2 (Ω) (Reference)		
	2K		
2K	5K		
	10K		
	5K		
	10K		
5K, 10K, 20K, 25K, 50K	20K		
	25K		
	50K		

Note

• Consult factory for additional values and schematics

STANDARD ELECTRICAL SPECIFICATIONS				
TEST	SPECIFICATIONS	CONDITIONS		
Material	Passivated nichrome	-		
Pin/Lead Number	8	-		
Resistance Range	2 kΩ to 50 kΩ	-		
TCR: Absolute	± 25 ppm/°C	-55 °C to +125 °C		
TCR: Tracking	± 5 ppm/°C	-55 °C to +125 °C		
Tolerance: Absolute	± 0.1 %	+25 °C		
Tolerance: Ratio	± 0.05 %	+25 °C		
Power Rating: Resistor	100 mW	Maximum at +70 °C		
Power Rating: Package	400 mW	Maximum at +70 °C		
Stability: Absolute	ΔR ± 0.05 %	2000 h at +70 °C		
Stability: Ratio	ΔR ± 0.015 %	2000 h at +70 °C		
Voltage Coefficient	< 0.1 ppm/V	-		
Working Voltage	100 V max. not to exceed √P x R	-		
Operating Temperature Range	-55 °C to +125 °C	-		
Storage Temperature Range	-55 °C to +150 °C	-		
Noise	< -30 dB	-		
Thermal EMF	0.08 μV/°C	-		
Shelf Life Stability: Absolute	ΔR ± 0.01 %	1 year at +25 °C		
Shelf Life Stability: Ratio	ΔR ± 0.002 %	1 year at +25 °C		

Revision: 11-Mar-2022 1 Document Number: 60112



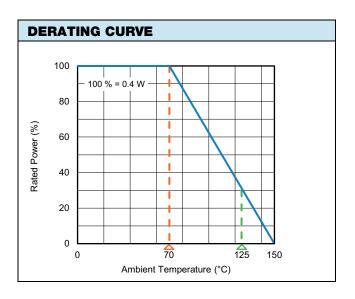
Vishay Dale Thin Film

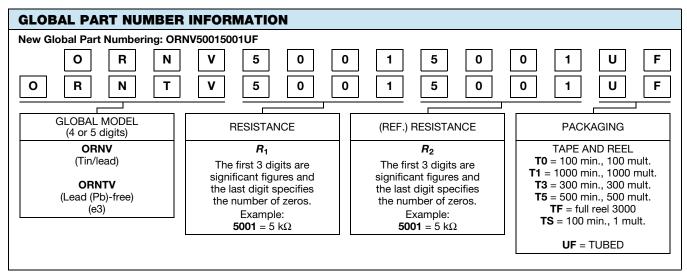
DIMENSIONS AND IMPRINTING in inches and millimeters				
B-►	DIMENSION	INCHES	MILLIMETERS	
Part number ORNV x-x Date code	A	0.154 ± 0.003	3.90 ± 0.09	
	В	0.016 ± 0.002	0.4 ± 0.06	
	С	0.050	1.27	
	D	0.193 ± 0.004	4.90 ± 0.1	
	E	0.008 ± 0.001	0.20 ± 0.03	
	F	0.032 ± 0.016	0.81 ± 0.4	
	G	0.236 ± 0.008	6.00 ± 0.2	
	Н	0.068 max.	1.73	
	I	0.007 ± 0.003	0.18 ± 0.07	
	Ø	2° to 6°	2° to 6°	

Note

• Marking - Vishay symbol, part number from ordering information

MECHANICAL SPECIFICATIONS		
Resistive Element	Passivated nichrome	
Substrate Material	Silicon	
Body	Molded epoxy	
Terminals	Copper alloy	
Lead (Pb)-free Option	100 % matte tin	
Tin Lead Option	Sn90	
Tin Lead and Lead (Pb)-free Finish	Plated	







Legal Disclaimer Notice

Vishay

Disclaimer

ALL PRODUCT, PRODUCT SPECIFICATIONS AND DATA ARE SUBJECT TO CHANGE WITHOUT NOTICE TO IMPROVE RELIABILITY, FUNCTION OR DESIGN OR OTHERWISE.

Vishay Intertechnology, Inc., its affiliates, agents, and employees, and all persons acting on its or their behalf (collectively, "Vishay"), disclaim any and all liability for any errors, inaccuracies or incompleteness contained in any datasheet or in any other disclosure relating to any product.

Vishay makes no warranty, representation or guarantee regarding the suitability of the products for any particular purpose or the continuing production of any product. To the maximum extent permitted by applicable law, Vishay disclaims (i) any and all liability arising out of the application or use of any product, (ii) any and all liability, including without limitation special, consequential or incidental damages, and (iii) any and all implied warranties, including warranties of fitness for particular purpose, non-infringement and merchantability.

Statements regarding the suitability of products for certain types of applications are based on Vishay's knowledge of typical requirements that are often placed on Vishay products in generic applications. Such statements are not binding statements about the suitability of products for a particular application. It is the customer's responsibility to validate that a particular product with the properties described in the product specification is suitable for use in a particular application. Parameters provided in datasheets and / or specifications may vary in different applications and performance may vary over time. All operating parameters, including typical parameters, must be validated for each customer application by the customer's technical experts. Product specifications do not expand or otherwise modify Vishay's terms and conditions of purchase, including but not limited to the warranty expressed therein.

Hyperlinks included in this datasheet may direct users to third-party websites. These links are provided as a convenience and for informational purposes only. Inclusion of these hyperlinks does not constitute an endorsement or an approval by Vishay of any of the products, services or opinions of the corporation, organization or individual associated with the third-party website. Vishay disclaims any and all liability and bears no responsibility for the accuracy, legality or content of the third-party website or for that of subsequent links.

Except as expressly indicated in writing, Vishay products are not designed for use in medical, life-saving, or life-sustaining applications or for any other application in which the failure of the Vishay product could result in personal injury or death. Customers using or selling Vishay products not expressly indicated for use in such applications do so at their own risk. Please contact authorized Vishay personnel to obtain written terms and conditions regarding products designed for such applications.

No license, express or implied, by estoppel or otherwise, to any intellectual property rights is granted by this document or by any conduct of Vishay. Product names and markings noted herein may be trademarks of their respective owners.