

TABLE 1			
No OF POS	ROW SPEC	COPLANARITY	
-20	-05	.004[.10]	
-30	-05	.006[.15]	
-20 & -30	-08, -10	.006[.15]	
-40	-05, -08, -10	.008[.20]	
-50	-05	.008[.20]	
-50	-08, -10	.010[.25]	

TABLE 2					
STACK HEIGHT	"A" REF	"B" REF	"C"	"D"	MATED HEIGHT w / YFS
-07	.258[6.55]	.221[5.61]	.228[5.79]	.246[6.25]	.276[7.00]
-09	.335[8.51]	.299[7.59]	.306[7.77]	.324[8.23]	.354[9.00]
-12	.453[11.51]	.417[10.59]	.424[10.77]	.442[11.23]	.472[12.00]
-19	.728[18.49]	.692[17.58]	.699[17.75]	.717 +.005 [18.21 +.13]	.748[19.00]
-25	.964[24.49]	.928[23.57]	.935[23.75]	.953 +.005 [24.21 +.13]	.984[25.00]

TABLE 3				
STACK HEIGHT	TERMINAL	USE YFTS	USE YFTM	USE YFTHS
-07	T-1R24-07B-X-1	YFTS-XX-01-XX	N/A	YFTHS-XX-XX-X
-09	T-1R24-09B-X-1	YFTS-XX-02-XX	N/A	YFTHS-XX-XX-X
-12	T-1R27-12B-X-1	YFTS-XX-03-XX	N/A	YFTHS-XX-XX-X
-19	T-1R27-19B-X-1	YFTS-XX-01-XX	YFTM-XX-19-XX	YFTHS-XX-XX-X
-25	T-1R27-25B-X-1	YFTS-XX-01-XX	YFTM-XX-25-XX	YFTHS-XX-XX-X

TABLE 4				
ROW	USE YFTS	USE YFTM	USE YFTHS	
-05	YFTS-XX-XX-05	YFTM-XX-XX-05	YFTHS-XX-05-X	
-08	YFTS-XX-XX-08		YFTHS-XX-08-X	
-10	YFTS-XX-XX-10	YFTM-XX-XX-10	YFTHS-XX-10-X	

* PROPRIETARY NOTE *
THIS DOCUMENT CONTAINS CONFIDENTIAL AND
PROPRIETARY INFORMATION AND ALL DESIGN,
MANUFACTURING, REPRODUCTION, USE, PASENT RIGHTS
AND SALES RIGHTS ARE EXPRESSLY RESERVED BY SAMTEC,
INC. THIS DOCUMENT SHALL NOT BE DISCLOSED, IN WHOLE
OR PART, TO AN UNAUTHORIZED PERSON OR ENTITY NOR
REPRODUCED, TRANSFERRED OR INCORPORATE DIN ANY
OTHER PROJECT IN ANY MANINER WITHOUT THE EXPRESS

WRITTEN CONSENT OF SAMTEC, INC.

DO NOT SCALE DRAWING

SHEET SCALE: 1.875:1



520 PARK EAST BLVD, NEW ALBANY, IN 47150 PHONE: 812-944-6733 FAX: 812-948-5047 e-Mail: info@SAMTEC.com code: 55322

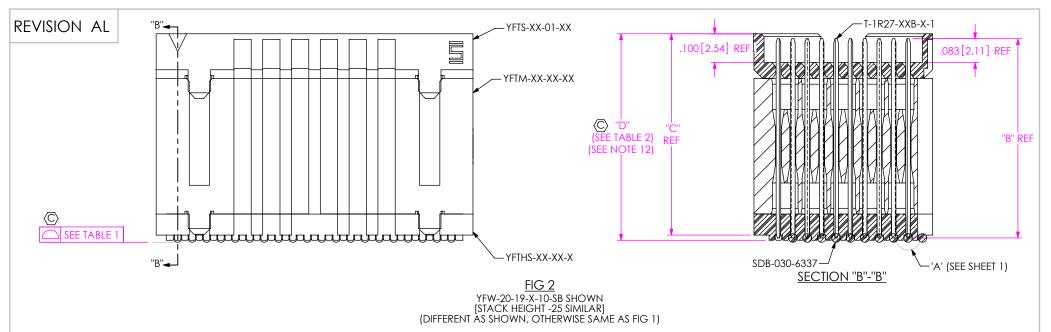
DESCRIPTION:

FIEX, Y, Z, .050 CENTERLINE TERMINAL ASSEMBLY

WG. NO.

YFW-XX-XX-X-XX-XSB-X-XX

BY: DEAN P 5/11/2001 SHEET 2 OF 5



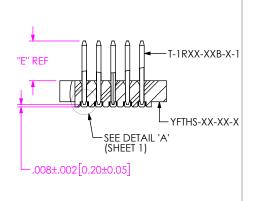
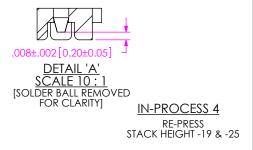


TABLE 5			
STACK HEIGHT	"E"		
-07	.138[3.51]		
-09	.216[5.49]		
-12	.334[8.48]		



F:\DWG\MISC\MKTG\YFW-XX-XX-X-XX-XSB-X-XX-MKT.SLDDRW

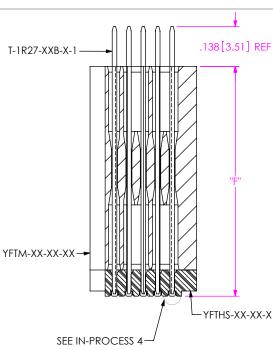
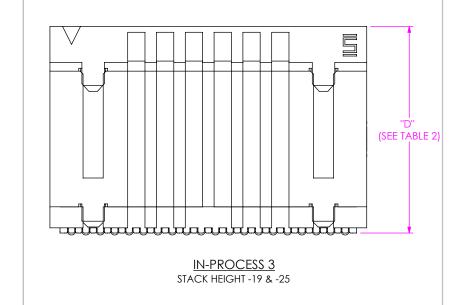


TABLE 6		
STACK HEIGHT	"F"	
-19	.5620[14.275]	
-25	.7980[20.269]	

IN-PROCESS 1 & 2



PROPRIETARY NOTE THIS DOCUMENT CONTAINS CONFIDENTIAL AND PROPRIETARY INFORMATION AND ALL DESIGN, MANUFACTURING, REPRODUCTION, USE, PATENT RIGHTS
AND SALES RIGHTS ARE EXPRESSLY RESERVED BY SAMTEC, INC. THIS DOCUMENT SHALL NOT BE DISCLOSED, IN WHOLE OR PART, TO ANY UNAUTHORIZED PERSON OR ENTITY NOR REPRODUCED, TRANSFERRED OR INCORPORATED IN ANY OTHER PROJECT IN ANY MANNER WITHOUT THE EXPRESS WRITTEN CONSENT OF SAMTEC, INC.

DO NOT SCALE DRAWING

SHEET SCALE: 1.875:1



PHONE: 812-944-6733 FAX: 812-948-5047 e-Mail: info@SAMTEC.com

FleX, Y, Z, .050 CENTERLINE TERMINAL ASSEMBLY

YFW-XX-XX-XX-XSB-X-XX BY: DEAN P 5/11/2001 SHEET 3 OF 5

STACK HEIGHT -19 & -25

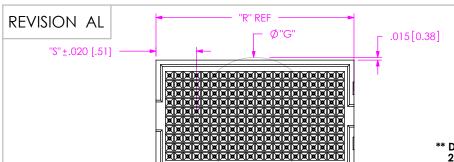
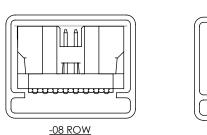


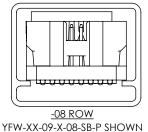
TABLE 7			
ROW OPTION	"E"	KAPTON TAPE	
-05	.404 [10.25]	K-DOT404500005	
-08	.550 [13.97]	K-850-650	
-10**	.650 [16.50]	K-1000-800	

** DO NOT DESIGN IN FOR 10-ROW VERSION. ONLY EXISTING CUSTOMERS, AS OF 2/10/06, WILL BE SUPPORTED. -P OPTION SHOULD BE USED FOR 10-ROW VERSION.

"R" = (No OF POSITIONS x .0500[1.270]) + .100[2.54] "S" = ("R" - "E" / 2)

FIG 3 -K: PAD OPTION YFW-20-XX-X-10-SB-K SHOWN [PAD = .005 THICK]



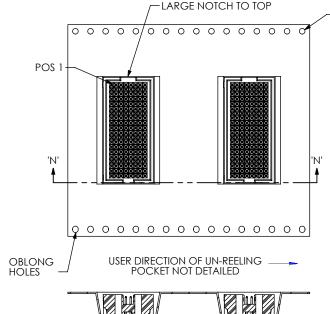


YFW-XX-09-X-08-SB-K SHOWN **PACKAGING TUBE**

(SEE NOTE 10)

(PARTS TO HAVE POSITION #1 LOADED IN SAME DIRECTION AS ARROW ON TUBE)

PACKAGING TUBES					
ROW	STACK HEIGHT	TUBE W/ NONE, -K	TUBE W/ -P	PLUG	
-05	-07	PT-1-24-07F-109	PT-YFW-07F-P	TP-29	
-05	-09	PT-1-24-09F-109	PT-YFW-09F-P	TP-29	
-05	-12	PT-YFW-12F-P	PT-YFW-12F-P	TP-13	
-05	-19	PT-1-24-19F-109	PT-1-24-01-131	TP-13	
-05	-25	PT-1-24-25F-109	PT-YFW-25F-P	TP-29	
-08	-07	PT-YFW-07E-P	PT-YFW-07E-P	TP-13	
-08	-09	PT-1-24-09E-109	PT-YFW-09E-P	TP-29	
-08	-12	PT-1-24-12E-109	PT-YFW-12E-P	TP-29	
-10	-07	PT-1-24-07T-109	PT-1-24-07T-109	TP-13	
-10	-09	PT-1-24-09T-109	PT-YFW-09T-P	TP-13	
-10	-12	PT-1-24-12T-109	PT-YFW-12T-P	TP-28	
-10	-19	PT-1-24-19T-109	PT-YFW-19T-P	TP-26	
-10	-25	PT-1-24-25T-109	PT-YFW-25T-P	TP-28	







SECTION 'N'-'N' SCALE 1 : 1

TAPE AND REEL VIEW

F:\DWG\MISC\MKTG\YFW-XX-XX-XX-XSB-X-XX-MKT.SLDDRW

THIS DOCUMENT CONTAINS CONFIDENTIAL AND PROPRIETARY INFORMATION AND ALL DESIGN, MANUFACTURING, REPRODUCTION, USE, PATENT RIGHTS AND SALES RIGHTS ARE EXPRESSLY RESERVED BY SAMTEC INC. THIS DOCUMENT SHALL NOT BE DISCLOSED, IN WHOLE OR PART, TO ANY UNAUTHORIZED PERSON OR ENTITY NOR REPRODUCED, TRANSFERRED OR INCORPORATED IN ANY OTHER PROJECT IN ANY MANNER WITHOUT THE EXPRESS WRITTEN CONSENT OF SAMTEC, INC.

DO NOT SCALE DRAWING

SHEET SCALE: 1.875:1



520 PARK EAST BLVD, NEW ALBANY, IN 47150 PHONE: 812-944-6733 FAX: 812-948-5047 e-Mail: info@SAMTEC.com

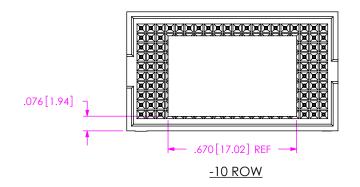
FIEX, Y. Z. .050 CENTERLINE TERMINAL ASSEMBLY

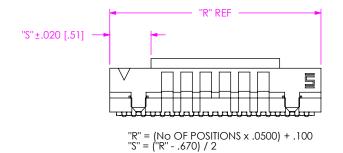
YFW-XX-XX-XX-XSB-X-XX

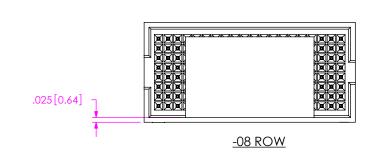
BY: DEAN P 5/11/2001 SHEET 4 OF 5

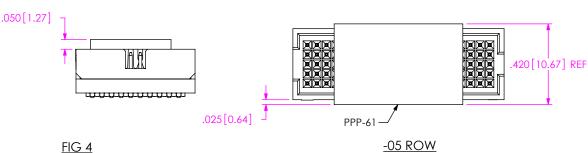
ROUND HOLES

REVISION AL









-P: PICK AND PLACE OPTION

PROPRIETARY NOTE

THIS DOCUMENT CONTAINS CONFIDENTIAL AND PROPRIETARY INFORMATION AND ALL DESIGN, MANUFACTURING, REPRODUCTION, USE, PATENT RIGHTS
AND SALES RIGHTS ARE EXPRESSLY RESERVED BY SAMTEC, INC. THIS DOCUMENT SHALL NOT BE DISCLOSED, IN WHOLE OR PART, TO ANY UNAUTHORIZED PERSON OR ENTITY NOR REPRODUCED, TRANSFERRED OR INCORPORATED IN ANY OTHER PROJECT IN ANY MANNER WITHOUT THE EXPRESS WRITTEN CONSENT OF SAMTEC, INC.

DO NOT SCALE DRAWING

SHEET SCALE: 2:1



520 PARK EAST BLVD, NEW ALBANY, IN 47150 PHONE: 812-944-6733 FAX: 812-948-5047 e-Mail: info@SAMTEC.com code: 55322

FleX, Y, Z, .050 CENTERLINE TERMINAL ASSEMBLY

YFW-XX-XX-X-XX-XSB-X-XX 5/11/2001 SHEET 5 OF 5 BY: DEAN P