3M[™] Wire Connector T/R+ (Tan/Red)

Data Sheet

Application

Use a 3M[™] Wire Connector T/R+ to electrically connect two or more conductor ends in a pigtail application and insulate the connection.

Wire

AWG Range: COPPER conductors only, No. 22 thru No. 8 solid and/or stranded (see wire matrix for specific wire combinations).

METRIC Range: COPPER conductors only, 0,5 mm² thru 6,0 mm² ridged (solid) and flexible (stranded).

Construction

Spring - Spring steel, corrosion resistant coating Insulator: - Flame retardant, polypropylene, tan and thermoplastic elastomer, red

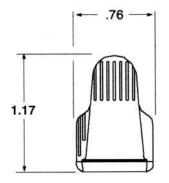
Weight

.0068 lbs. (3.1 g)

Performance Test

The following tests were performed to the specification of UL Standard 486C and CSA Standard C22.2 No. 188-M1983.

Static-Heating	Pass
Secureness	Pass
Pullout	Pass
Dielectric Voltage Withstand	Pass
Secureness-of-Insulation	Pass
Flammability	Pass







Association Standard NO. 22.2 NO. 188-M1983 3M File NO. LR15503

Other Tests: per MIL-STD-1344A Method 2005.1UV Exposure Per ASTM G-53-77 Salt Spray

Pass Pass

Fluid Immersion Test

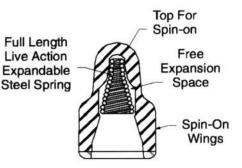
Connectors were immersed in the following chemicals for seven days at 23°C±2°C with no affect on appearance or loss of material strength.

Typical Reagents and Materials From ASTM D 543-87 and MIL-STD-1344A

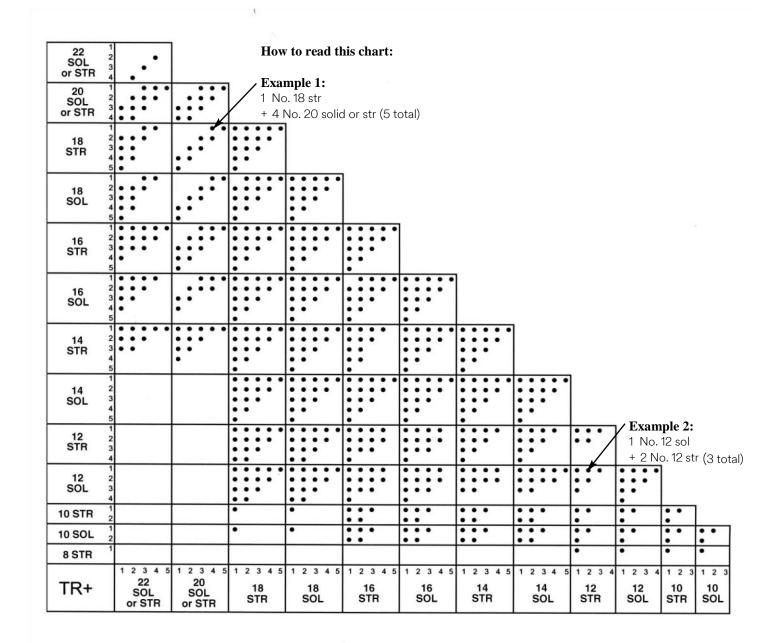
Acetic Acid Acetone Detergent Solution, Heavy Duty Ethyl Alcohol (95%) Ethyl Alcohol (50%) Heptane Hydrogen Peroxide Solution 28% Methyl Alcohol Sodium Hydroxide Solution Mineral Spirit Lubricating Oil

Engineering Specification

3M Wire Connector T/R+ is capable of connecting two or more wires in a pigtail application, in the wire range of No. 22 thru No. 8 AWG solid and/or stranded copper conductors. The connector shall be constructed of an active (live) spring with a corrosion resistant coating. The connector shall be UL LISTED and CSA Certified as a pressure wire connector. The connector shall be voltage rated 600 volts maximum building wire and 1000 volts maximum signs and lighting fixtures (luminaries). The connector shall have a maximum operating temperature of 105°C (221°F).



3M[™] Wire Connector T/R+ AWG Wire Combinations Copper to Copper Conductors



Installation Instructions

Working around energized systems may cause serious injury or death. Installation should be performed by personnel familiar with good safety practice in handling electrical equipment. De-energize and ground all electrical systems before installing product.

- 1. Strip wire insulation 1/2".
- 2. Firmly grasp wires, making sure insulation ends are even and tightly bundled. (Wires may be twisted or untwisted.) Lead stranded wires slightly. Slip the connector over wire tips.
- **3.** Turn connector onto wires in clockwise direction until secure.
- **4.** To remove, turn connector counter- clockwise.

Regulatory Agencies

UL Listed as a Pressure Cable Connector Tested per UL Standard 486C UL File No. E23438 Operating Temperature: 105°C (221°F) Voltage Rating: 600 volts max. building wire; 1000 volts max. signs and fixtures Flammability Rating: UL94 V-2

CSA Certified-CSA Standard C22.2 No. 0, 188-M1983 CSA File No. LR15503 Operating Temperature: 105°C (221°F) Voltage Rating: 600 volts max. building wire 1000 volts max. signs and luminaires. Flammability Rating: C22.2 No. 0.6 V-2 Operating Temperature: 105°C (221°F) Voltage Rating: 600 volts max. building wire; 1000 volts max. signs and fixtures Flammability Rating: UL94 V-2

Federal Specification W-S-610:

"Commer	cial packa	age only"	
Туре	Class	Kind	Style
1	1	Cu	G

Metric Wire Combinations

Copper Conductors Only

Cross Section Capacity			Conductor Combinations		
ium	Maximum	Quantity	Size	Туре	
	12.5mm ²	6	0,5mm²	sol/str	
		3-6	0,75mm ²	sol/str	
		2-6	1,0mm²	sol/str	
		2-6	1,5mm²	sol/str	
		2.5	2,5mm ²	sol/str	
		2.3	4.0 mm ²	sol/str	

Only AWG combinations are UL Listed or CSA Certified.

3M is a trademark of 3M Company.



is a trademark of Underwriters Laboratories.

is a trademark of Canadian Standards Association.

Important Notice	All statements, technical information, and recommendations related to 3M's products are based on information believed to be reliable, but the accuracy or completeness is not guaranteed. Before using this product, you must evaluate it and determine if it is suitable for your intended application. You assume all risks and liability associated with such use. Any statements related to the product, which are not contained in 3M's current publications, or any contrary statements contained on your purchase order, shall have no force or effect unless expressly agreed upon, in writing, by an authorized officer of 3M.
Warranty; Limited Remedy; Limited Liability	This product will be free from defects in material and manufacture at the time of purchase. 3M MAKES NO OTHER WARRANTIES INCLUDING, BUT NOT LIMITED TO, ANY IMPLIED WARRANTY OF MERCHANTABILITY OR FITNESS FOR A PARTICULAR PURPOSE. If this product is defective within the warranty period stated above, your exclusive remedy shall be, at 3M's option, to replace or repair the 3M product or refund the purchase price of the 3M product. Except where prohibited by law, 3M will not be liable for any direct, indirect, special, incidental or consequential loss or damage arising from this 3M product, regardless of the legal theory asserted.



Electrical Markets Division Austin, TX Phone: 800-245-3573 www.3M.com/electrical

Please Recycle. Printed in USA. © 3M 2019. All Rights Reserved. 78-8126-0603-0 Rev B

Mouser Electronics

Authorized Distributor

Click to View Pricing, Inventory, Delivery & Lifecycle Information:

3M:

T/R+Keg T/R+Jug 7100019140 7100127165