65W, AC-DC converter



C € Report

CB

UK CA

RoHS

FEATURES

- Universal 85-264VAC or 100-370VDC input voltage
- 3×2 inch high power density
- Operating ambient temperature range: -25℃ to +70℃
- Output short circuit, over-current, over-voltage protection
- High efficiency, high reliability
- Regulated output, low ripple & noise
- EMI performance meets CISPR32 / EN55032 CLASS B
- 2 years warranty

LO65-10Bxx series is one of Mornsun's compact size power converter. It features universal AC input and at the same time accepts DC input voltage, low power consumption, high efficiency, high reliability, reinforced isolation. It offers good EMC performance compliant to IEC/EN61000-4 and CISPR32/EN55032 and meets UL/EN/IEC62368 standards. The converters are widely used in industrial, office and civil applications. For extremely harsh EMC environment, we recommend using the application circuit show in Design Reference of this datasheet.

Selection G	Selection Guide								
Certification	Part No.	Output Power	Nominal Output Voltage and Current	Efficiency at 230VAC (%) Typ.	Capacitive Load (µF) Max.				
	LO65-10B05	50W	5V/10.00A	80	40000				
	LO65-10B09	60W	9V/6.60A	83	12000				
EN/IEC	LO65-10B12	65W	12V/5.42A	85	8000				
ENTIEC	LO65-10B15		15V/4.34A	85	7000				
	LO65-10B24	OSVV	24V/2.71A	87	1500				
	LO65-10B48		48V/1.36A	87	1000				
EN	LO65-10B30	65.15W	30.3V/2.15A	87	1200				

Input Specifications						
Item	Operating Conditions	Min.	Тур.	Max.	Unit	
Input Voltago Dango	AC input	85		264	VAC	
Input Voltage Range	DC input	100		370	VDC	
Input Frequency		47		63	Hz	
1 1 0 1	115VAC			1600	mA	
Input Current	230VAC			900		
Inrush Current	115VAC		35			
	230VAC		50		Α	
Hot Plug		Unavailable				

Output Specifications					
Item	Operating Conditions	Min.	Тур.	Max.	Unit
Output Voltage Accuracy			±2		
Line Regulation	Full load		±0.5		%
Load Regulation	5%-100% Load		±1		
Ripple & Noise*	20MHz bandwidth (peak-to-peak value)			150	mV
Stand-by Power Consumption				0.5	W
Temperature Coefficient			±0.02		%/°C
Short Circuit Protection Hiccup, continuous, self-rec			ous, self-rec	overy	

MORNSUN®

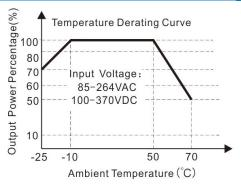
Over-current Protection			≥ 120% lo, self-recovery			
	5VDC output	≤9V	≥24VI)(:			
	9VDC output	≤16\			Output voltage clamp or turn off	
	12VDC output	≤20\				
Over-voltage Protection	15VDC output	≤24\				
	24VDC output	≤35\	≤35VDC			
	30VDC output	≤39\	≤39VDC			
	48VDC output	≤60\	/DC	С		
Minimum Load	nimum Load				%	
Hold-up Time	230VAC input		35		ms	

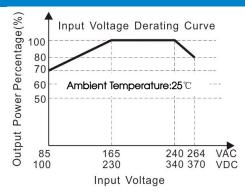
General Sp	ecifications						
Item		Operating Conditions	Min.	Тур.	Max.	Unit	
Isolation	Isolation Input - output Electric Strength Test for 1min., leakage current <5mA		3000			VAC	
Operating Temp	erature		-25	+70		°C	
Storage Tempero	ature		-25		+85	C	
Storage Humidity	У				90	%RH	
Switching Freque	ency			65		kHz	
		-25°C to -10°C	2.0			%/ ℃ 	
		+50°C to +70°C	2.5	-			
Power Derating		85VAC - 165VAC	0.375				
		240VAC - 264VAC	0.833			%/VAC	
Safety Standard			Design refer to UL/IEC62368-1 & EN62368-1 BS EN62368-1		162368-1,		
Safety Class			CLASS II				
MTBF			MIL-HDBK-217F@25°C > 300,000 h				

Mechanical Specifications				
Dimension	76.20 x 50.80 x 30.00 mm			
Weight	95g(Typ.)			
Cooling Method	Free air convection			

Electrom	Electromagnetic Compatibility (EMC)					
Emissions	CE	CISPR32/EN55032	CLASS B			
ETTISSIOTIS	RE	CISPR32/EN55032	CLASS B			
	ESD	IEC/EN61000-4-2	Contact ±6KV	Perf. Criteria B		
	RS	IEC/EN61000-4-3	10V/m	Perf. Criteria A		
	EFT	IEC/EN61000-4-4	±2KV	Perf. Criteria B		
Immunity	Surge	IEC/EN61000-4-5	line to line ±1KV	Perf. Criteria B		
	CS	IEC/EN61000-4-6	10Vr.m.s	Perf. Criteria A		
	Voltage dips, short interruption and voltage variations	IEC/EN61000-4-11	100% dip 1 periods, 30% dip 25 periods, 100% interruptions 250 periods	Perf. Criteria B		

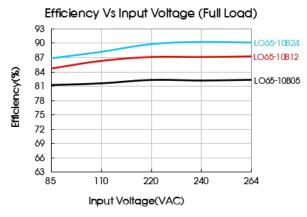
Product Characteristic Curve

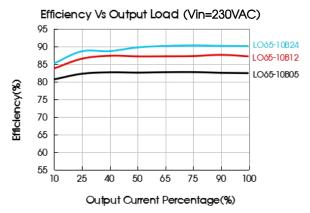




Note: ① With an AC input between 85-165V/240-264VAC and a DC input between 100-230V/340-370VDC, the output power must be derated as per temperature derating curves;

② This product is suitable for applications using natural air cooling; for applications in closed environment please consult factory or one of our FAE.





Design Reference

1. Typical application

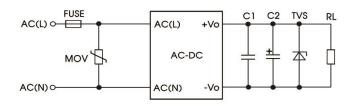


Fig. 1: Typical circuit diagram

Part No.	FUSE	MOV	C1(µF)	C2(µF)	TVS	
LO65-10B05		-10B05		1.500	330uF/16V	SMBJ7.0A
LO65-10B09			1uF/16V	47uF/16V	SMBJ12A	
LO65-10B12	3.15A/250V		1	47	SMBJ20A	
LO65-10B15	slow-blow	S14K300	1uF/25V	47uF/25V	SMBJ20A	
LO65-10B24			1uF/50V	47uF/35V	SMBJ30A	
LO65-10B30			1uF/50V	47uF/63V	SMBJ40A	
LO65-10B48		_	1uF/100V	47uF/63V	SMBJ64A	

Output Filter Components:

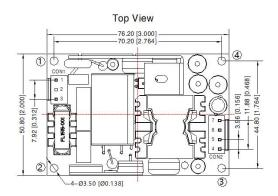
We recommend using an electrolytic capacitor with high frequency, and low ESR rating for C2 (refer to manufacture's datasheet). C1 is a ceramic capacitor used for filtering high-frequency noise. Choose a capacitor voltage rating with at least 20% margin, in other words not exceeding 80%. And TVS is a recommended suppressor diode to protect the application in case of a converter failure.

2. For additional information please refer to application notes on www.mornsun-power.com.



Dimensions and Recommended Layout



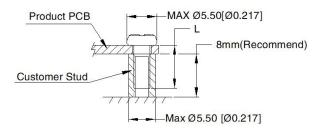


166 [0.03]	
	_
Front View	

Note: Unit: mm[inch] General tolerances: $\pm 0.50[\pm 0.020]$ The layout of the device is for reference only, please refer to the actual product

Pin-Out						
Connectors	Pin	Mark	Client Connectors			
	1	AC(L)	Housing: JST VHR			
CON1	2	NoPin	Contact: JSTSVH-21T-P1.1			
	3	AC(N)	or equivalent			
	4	-Vo				
CON2	5	-Vo	Housing: JST VHR			
CONZ	6	+Vo	Contact: JSTSVH-21T-P1.1 or equivalent			
	7	+Vo				

Position	Screw Spec.	L(Recommend)	Torque(max)
1 - 4	M3	6mm	0.4N · m



Note:

- 1. For additional information on Product Packaging please refer to www.mornsun-power.com. Packaging bag number: 58220060;
- 2. There will be noise generated when product working at light load, but it does not affect the performance and reliability;
- 3. Unless otherwise specified, parameters in this datasheet were measured under the conditions of Ta=25°C, humidity<75% with nominal input voltage and rated output load;
- 4. All index testing methods in this datasheet are based on our company corporate standards;
- 5. We can provide product customization service, please contact our technicians directly for specific information;
- 6. Products are related to laws and regulations: see "Features" and "EMC";
- 7. Our products shall be classified according to ISO14001 and related environmental laws and regulations, and shall be handled by qualified units.

Mornsun Guangzhou Science & Technology Co., Ltd.

Address: No.8 Nanyun 4th Road, Huangpu District, Guangzhou, China

Tel: 86-20-38601850 Fax: 86-20-38601272 E-mail: info@mornsun.cn www.mornsun-power.com